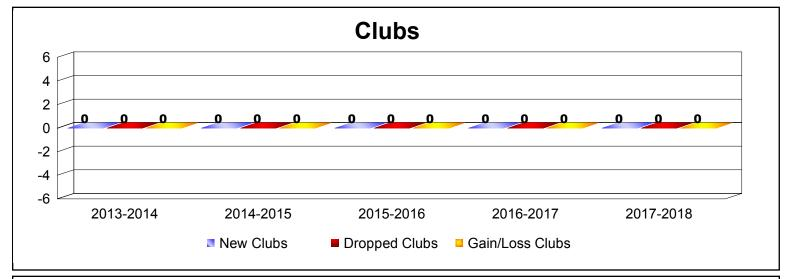
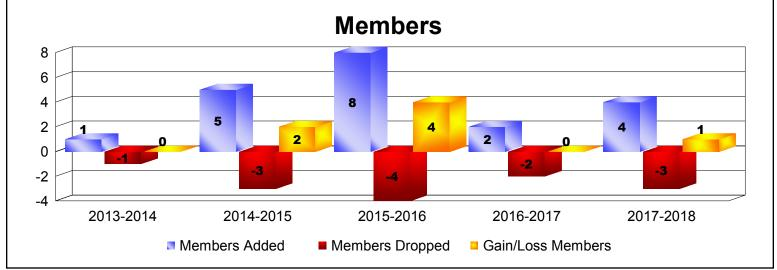
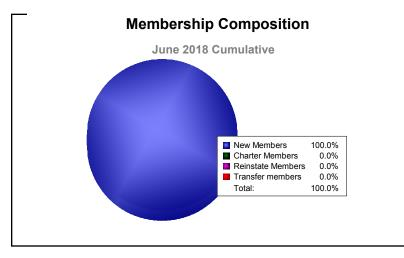
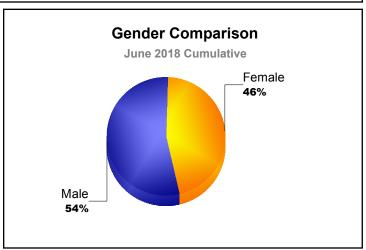
Year	New Clubs	Dropped Clubs	Gain/ Loss Clubs	New Members	Charter Members	Reinstate Members	Transfer Members	Total Member Added	Total Members Dropped	Gain/ Loss Members
2013-2014	0	0	0	1	0	0	0	1	-1	0
2014-2015	0	0	0	5	0	0	0	5	-3	2
2015-2016	0	0	0	8	0	0	0	8	-4	4
2016-2017	0	0	0	2	0	0	0	2	-2	0
2017-2018	0	0	0	4	0	0	0	4	-3	1
Average	0	0	0	4	0	0	0	4	-3	1





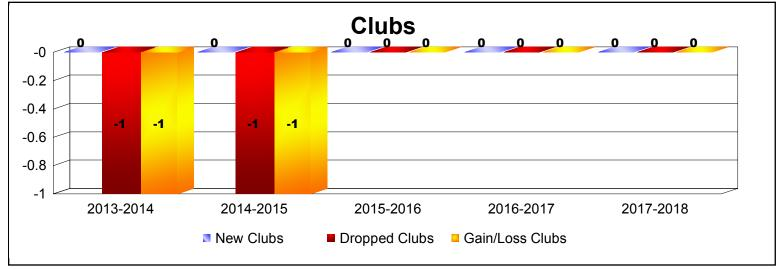


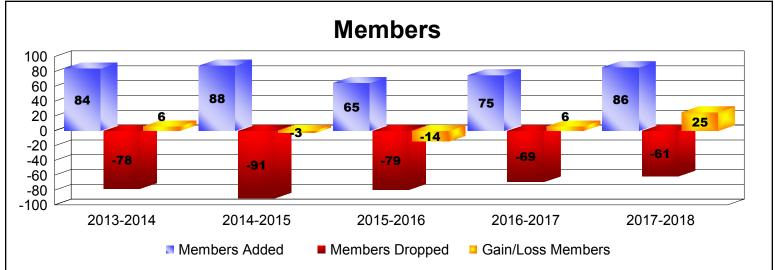


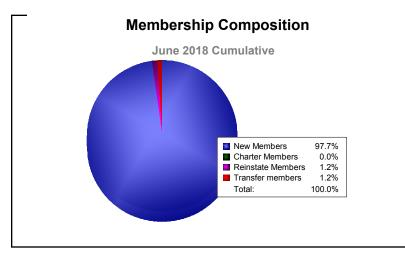
MBR0065 Page 1 of 2 8/27/2018 9:27:37AM

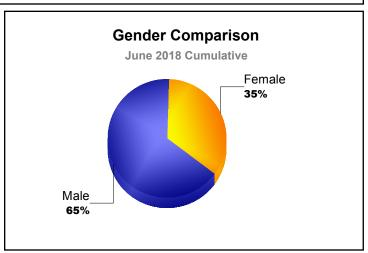
District U 3 QUEBEC As of June 2018 Cumulative

Year	New Clubs	Dropped Clubs	Gain/ Loss Clubs	New Members	Charter Members	Reinstate Members	Transfer Members	Total Member Added	Total Members Dropped	Gain/ Loss Members
2013-2014	0	-1	-1	77	0	2	5	84	-78	6
2014-2015	0	-1	-1	84	0	4	0	88	-91	-3
2015-2016	0	0	0	57	2	5	1	65	-79	-14
2016-2017	0	0	0	68	1	5	1	75	-69	6
2017-2018	0	0	0	84	0	1	1	86	-61	25
Average	0	0	0	74	1	3	2	80	-76	4









MBR0065 Page 2 of 2 8/27/2018 9:27:37AM